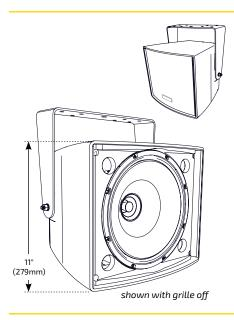
#### **R SERIES**

Point Source

# R.35COAX

TWO-WAY 10-INCH COAXIAL WEATHER-RESISTANT LOUDSPEAKER





#### **APPLICATIONS**

Theme and Amusement Parks · Malls · Stadiums Fairgrounds · Outdoor Entertainment Centers Race Tracks · Athletic Fields · Swimming Pools Background Music / Voice Paging Systems Convention Centers · Factories Multipurpose outdoor and indoor venues

#### **DESCRIPTION**

The R.35COAX is a two-way, full-range loudspeaker system designed to provide high quality voice and music reproduction in applications requiring extreme weather resistance. It is designed to withstand long-term exposure to tough, environmental conditions and to provide performance normally associated only with indoor loudspeakers. The R.35COAX has a 1.25-inch (32mm) exit HF compression driver and a 10-inch (254mm) cone LF driver with a 2-inch voice coil. The HF assembly is coaxially mounted with the LF driver allowing 90° conical coverage with low distortion. The carbon ring cone design provides a cone area nearly equivalent to a typical 12-inch driver

The Music / Voice switch provides an out-of-the-box selectable flat response or 3dB boost for increased vocal intelligibility allowing for additional application flexibility. The design uses Community's proprietary Tru-Phase™ high frequency compression driver phase plug to provide wide dispersion, low distortion and increased intelligibility. The LF driver cone is treated with the same hydrophobic protection as the grille cloth to provide full weather-resistance. The enclosure has a reinforced ribbed interior with weather-treated wooden inserts to reduce resonance, increase rigidity and reduce rear and lateral radiation. The R.35COAX carries a 5 year product warranty and a 15 year enclosure warranty.

#### **FEATURES**

- Excellent musicality and intelligibility, and low distortion in an extremely compact enclosure
- · Weather-resistant, compact, matte finish paintable high impact ABS plastic modified-trapezoidal enclosure
- · Hydrophobically-treated grille and LF driver cone, polymer HF diaphragm, and moisture-sealed crossover
- 200W Autoformer (standard), selectable 8 ohm or 70V/100V operation
- · Corrosion-resistant dual-layer powder-coated low-profile steel yoke and aluminum grille

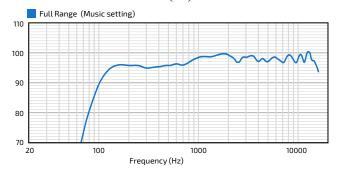
TECHNICAL SPECIFICATIO	NS <sup>1</sup>					
Operating Mode	Passive, Selectable Low Impedance or 70V/100V					
Operating Environment	Indoor or Weather-Resistant Outdoor					
Operating Range <sup>2</sup>	70 Hz to 16 kHz					
Nominal Beamwidth (H x V)	90°×90°					
Transducers	LF 1x10" (254mm) Carbon ring cone with hydrophobic treatment, 2" (51mm) Voice Coil HF 1x1.25" (32mm) exit compression					
Continuous Power Handling <sup>3</sup> @ Nominal Impedance	Passive	40V	40V 200W @ 8 Ohms (800W peak)			
Autoformer Taps	<b>70V</b> : 200W,100W, 50W, 25W <b>100V</b> : 200W,100W, 50W					
		MUSIC VOICE		ICE		
Nominal Sensitivity <sup>4</sup>	Passive	<b>@ 1W</b> 97 dB	<b>@ 2.83V</b> 97 dB	<b>@ 1W</b> 99 dB	<b>@ 2.83V</b> 99 dB	
Nominal Maximum SPL <sup>5</sup> (Whole Space)	Passive	Peak 126 dB	Continuous 120 dB	<b>Peak</b> 128 dB	Continuous 122 dB	
Equalized Sensitivity <sup>6</sup>	System	<b>@ 1W</b> 97 dB	<b>@ 2.83V</b> 97 dB			
Equalized Maximum SPL <sup>7</sup>	System	<b>Peak</b> 126 dB	Continuous 120 dB			
Required Accessories	High Pass Filter - 70 Hz, 24 dB /octave, Digital Signal Processor					
Recommended Amplifiers	Passive 200W - 400W @ 8 Ohms, (40V - 57V)					
PHYSICAL						
Input Connection	NL4 Speakon-type connector (low impedance only), and 7-position terminal strip for low impedance or constant voltage operation					
Controls	Music / Voice switch, 70V/100V operation jumper					
Mounting Points	Two (2) M8 rigging points					
Included Accessories	Zinc-rich epoxy dual-layer powder-coated yoke, included integral safety cable mounting point					
Environmental	IP55W per IEC 529, designed to MIL-STD-810G Color-matched ABS plastic input panel weather cover with 13.5mm ID gland nut installed in .82" knockout					
Dimensions H x W x D	11.00" x 13.00" x 13.50" (279 x 330 x 343 mm)					
Weight	26 lbs (11.8 kg) with included yoke					
Finish	Refer to the Technical Drawing (page 3)					
OPTIONS						
Accessories	R-VTY35: Provides pan-tilt aiming functions. Zinc-rich dual-layer powder-coated steel with SS hardware, color-matched to loudspeaker.  R-FRY35: Provides full rotation mounting capability for down-firing application (i.e. top of press box). Zinc-rich epoxy dual-layer powder-coated steel with SS hardware, color-matched to loudspeaker					

### R.35COAX

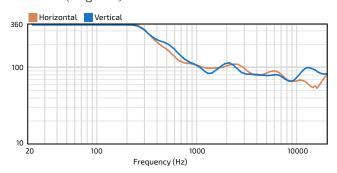
## TWO-WAY 10-INCH COAXIAL WEATHER-RESISTANT LOUDSPEAKER

# **Community**°

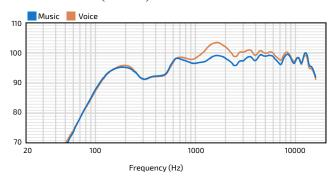




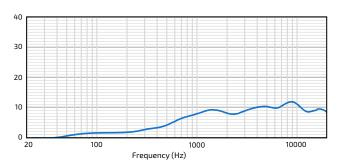
#### BEAMWIDTH (Degrees)12



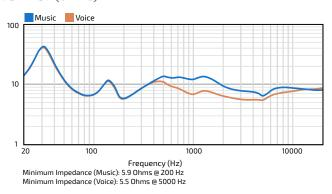
#### **AXIAL SENSITIVITY** (dB SPL)9



#### **DIRECTIVITY INDEX** (dB)<sup>11</sup>



#### **IMPEDANCE** (Ohms)



#### ARCHITECTURAL SPECIFICATIONS

The loudspeaker system shall be a two-way, full-range modified trapezoidal design with one 10-inch (254mm) high-output LF driver and one 1.25-inch (32mm) exit HF driver mounted coaxially. Drivers shall be connected to an integral crossover with a crossover frequency of 1.3 kHz. The input connections shall be an NL4-type connector and a 7-position terminal strip for standard or autoformer tap operation. There is also a 2-position switch for voice or music applications. The system shall be equipped with a 200W high performance autoformer for use in 70.7V or 100V distributed audio systems, with 200W, 100W, 50W and 25W taps available in 70.7V distributed systems (200W, 100W and 50W taps available in 100V distributed systems). The loudspeaker enclosure shall be matte finish high impact ABS plastic with a 1mm perforated aluminum grille backed by hydrophobically-treated polyester mesh and open cell foam. There shall be two M8 rigging points, and an included dual-layer zinc-rich epoxy powder-coated steel mounting yoke. Integrated ribbing and internal reinforcements provide added structural support. The system shall have an operating range of 70 Hz to 16 kHz (-10 dB) and a low impedance (8 0hm) input capability of 40V RMS. At the "Music" setting, it shall have a sensitivity on axis at 1W / 1m, 8 ohms nominal impedance, of 97 dB. At the "Voice" setting, it shall have a sensitivity at 1W / 1m, 8 ohms nominal impedance, of 90 dB. The nominal dispersion shall be 90° H x 90° V. The loudspeaker shall be 11" (279mm) H (front) x 13" (330mm) W x 13.5" (343mm) D and shall weigh 26 lbs (11.8 kg) with the included mounting yoke.

# **Community**\*

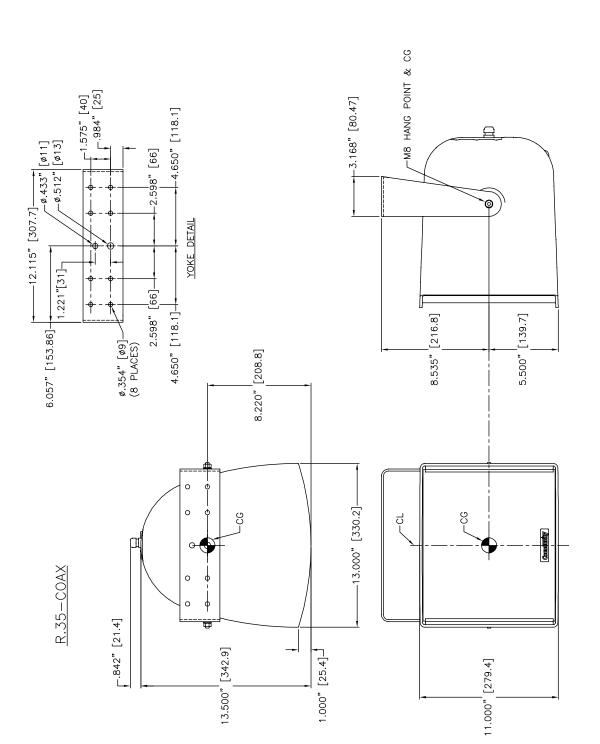
Powder-coated perforated marine-grade aluminum

# **Enclosure / Finish** Grey, Black or White matte paintable high-impact ABS

**Unit Weight** 26 lbs (11.8 kg) loudspeaker and mount

**Shipping Weight** 32 lbs (14.5 kg)

backed with hydrophobically-treated mesh and foam backing. Grey (RAL#7038), Black (RAL#9004) or White (RAL#9003)



# **TECHNICAL DRAWING / DIMENSIONS / FINISH**

**H x W x D** 11.00" x 13.00" x 13.50" (279 x 330 x 343 mm)

# **Community**°

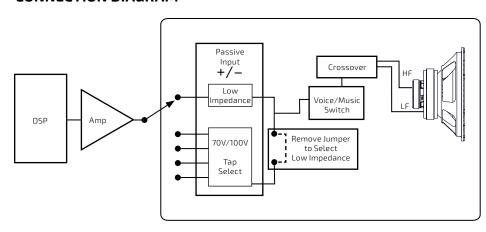
#### R SERIES

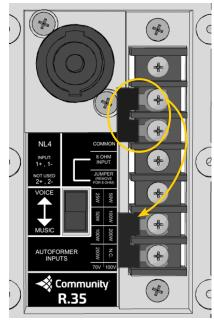
Point Source

# R.35COAX

TWO-WAY 10-INCH COAXIAL
WEATHER-RESISTANT LOUDSPEAKER

#### **CONNECTION DIAGRAM**





Must remove jumper, or move it to the bottom terminals, for  $8\Omega$  operation (see yellow arrow)

#### Input panel

#### **NOTES**

- PERFORMANCE SPECIFICATIONS All measurements
  are taken indoor using a time-windowed and processed
  signal to eliminate room effects, approximating an
  anechoic environment, a distance of 6.0 m. All acoustic
  specifications are rounded to the nearest whole number.
  An external DSP with settings provided by Community
  Professional Loudspeakers is required to achieve the
  specified performance; further performance gains can
  be realized using Community's dSPEC226 loudspeaker
  processor with FIR power response optimization.
- OPERATING RANGE The frequency range in which the on-axis processed response remains within 10dB of the average SPL.
- 3. CONTINUOUS POWER HANDLING Maximum continuous input voltage (and the equivalent power rating, in watts, at the stated nominal impedance) that the system can withstand, without damage, for a period of 2 hours using an EIA-426-B defined spectrum; with recommended signal processing and protection filters.
- 4. NOMINAL SENSITIVITY Averaged SPL over the operating range with an input voltage that would produce 1 Watt at the nominal impedance and the averaged SPL over the operating range with a fixed input voltage of 2.83V, respectively; swept sine wave axial measurements with no external processing applied in whole space, except where indicated.

- 5. NOMINAL MAXIMUM SPL Calculated based on nominal / peak power handling, respectively, and nominal sensitivity; exclusive of power compression.
- 6. EQUALIZED SENSITIVITY The respective SPL levels produced when an EIA-426-8 signal is applied to the equalized loudspeaker system at a level which produces a total power of 1 Watt, in sum, to the loudspeaker subsections and also at a level which produces a total voltage, in sum, of 2.83V to the loudspeaker subsections, respectively; each referenced to a distance of 1 meter.
- 7. EQUALIZED MAXIMUM SPL The SPL produced when an EIA-426-B signal is applied to the equalized loudspeaker system, at a level which drives at least one subsection to its rated continuous input voltage limit, referenced to a distance of 1 meter. The peak SPL represents the 2:1 (6dB) crest factor of the EIA-426-B test signal.
- AXIAL PROCESSED RESPONSE The on-axis variation in acoustic output level with frequency of the complete loudspeaker system with recommended signal processing applied. 1/6 octave Gaussian smoothing applied.
- AXIAL SENSITIVITY The on-axis variation in acoustic output level with frequency for a 1 Watt swept sine wave, referenced to 1 meter with no signal processing. 1/6 octave Gaussian smoothing applied.

- 10. HORIZONTAL / VERTICAL OFF-AXIS RESPONSES The loudspeaker's magnitude response at various angles off-axis, with recommended signal processing applied in the operating mode which utilizes the largest number of individually amplified pass bands. 1/6 octave Gaussian smoothing applied.
- 11. DIRECTIVITY INDEX The ratio of the on-axis SPL squared to the mean squared SPL at the same distance for all points within the measurement sphere for each given frequency; expressed in dB. 1/6 octave Gaussian smoothing applied.
- 12. BEAMWIDTH The angle between the -6dB points in the polar response of the loudspeaker when driven in the operating mode which utilizes the largest number of individually amplified pass bands. 1/6 octave Gaussian smoothing applied.

Data presented on this spec sheet represents a selection of the basic performance specifications for the R.15COAX. These specifications are intended to allow the user to perform a fair, straightforward evaluation and comparison with other loudspeaker spec sheets. For a detailed analysis of this loudspeaker's performance, please download the GLL file and/or the CLF file from our website: communitypro.com

CAUTION: Installation of loudspeakers should only be performed by trained and qualified personnel. It is strongly recommended that a licensed and certified professional structural engineer approve the mounting design.